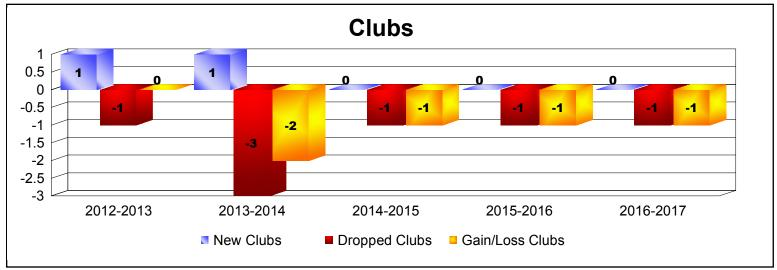
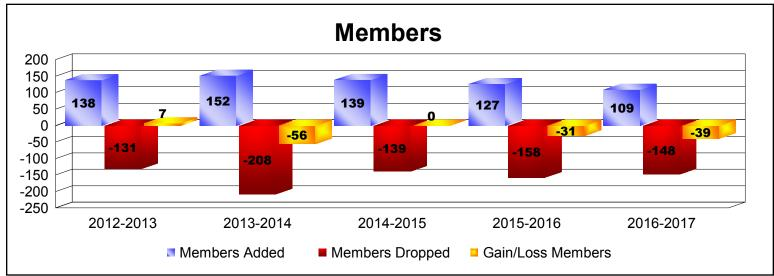
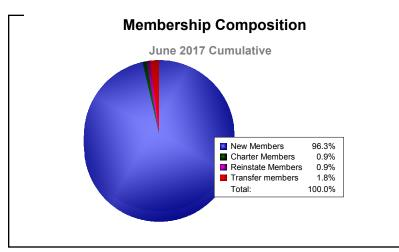
District 49 B ALASKA

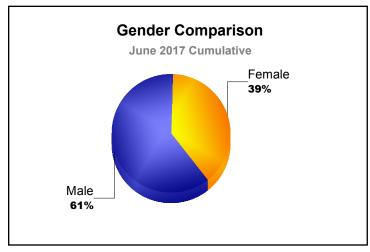
As of June 2017 Cumulative

Year	New Clubs	Dropped Clubs	Gain/ Loss Clubs	New Members	Charter Members	Reinstate Members	Transfer Members	Total Member Added	Total Members Dropped	Gain/ Loss Members
2012-2013	1	-1	0	108	25	4	1	138	-131	7
2013-2014	1	-3	-2	118	20	9	5	152	-208	-56
2014-2015	0	-1	-1	125	4	2	8	139	-139	0
2015-2016	0	-1	-1	117	2	3	5	127	-158	-31
2016-2017	0	-1	-1	105	1	1	2	109	-148	-39
Average	0	-1	-1	115	10	4	4	133	-157	-24



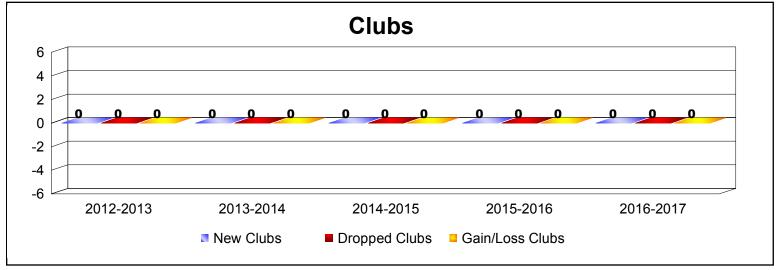


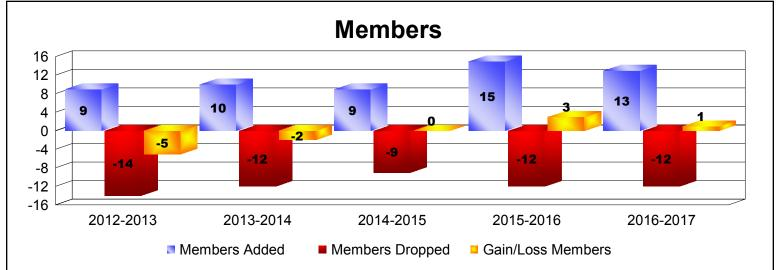


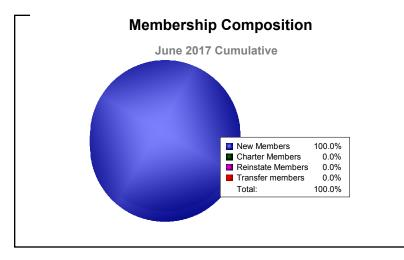


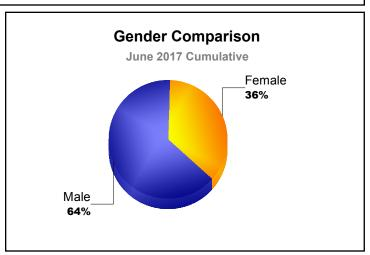
MBR0065 Page 1 of 4 7/21/2017 12:53:01PM

Year	New Clubs	Dropped Clubs	Gain/ Loss Clubs	New Members	Charter Members	Reinstate Members	Transfer Members	Total Member Added	Total Members Dropped	Gain/ Loss Members
2012-2013	0	0	0	8	0	0	1	9	-14	-5
2013-2014	0	0	0	10	0	0	0	10	-12	-2
2014-2015	0	0	0	9	0	0	0	9	-9	0
2015-2016	0	0	0	15	0	0	0	15	-12	3
2016-2017	0	0	0	13	0	0	0	13	-12	1
Average	0	0	0	11	0	0	0	11	-12	-1






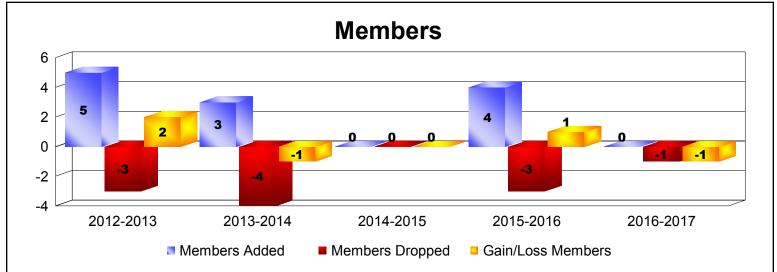


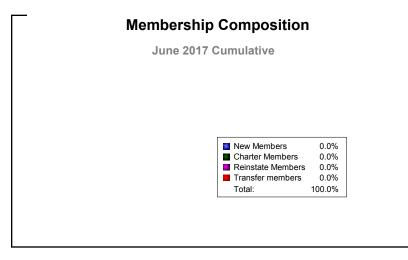


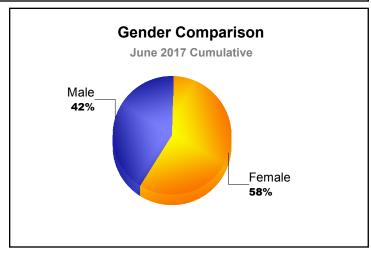
MBR0065 Page 2 of 4 7/21/2017 12:53:01PM

Year	New Clubs	Dropped Clubs	Gain/ Loss Clubs	New Members	Charter Members	Reinstate Members	Transfer Members	Total Member Added	Total Members Dropped	Gain/ Loss Members
2012-2013	0	0	0	5	0	0	0	5	-3	2
2013-2014	0	0	0	3	0	0	0	3	-4	-1
2014-2015	0	0	0	0	0	0	0	0	0	0
2015-2016	0	0	0	4	0	0	0	4	-3	1
2016-2017	0	0	0	0	0	0	0	0	-1	-1
Average	0	0	0	2	0	0	0	2	-2	0



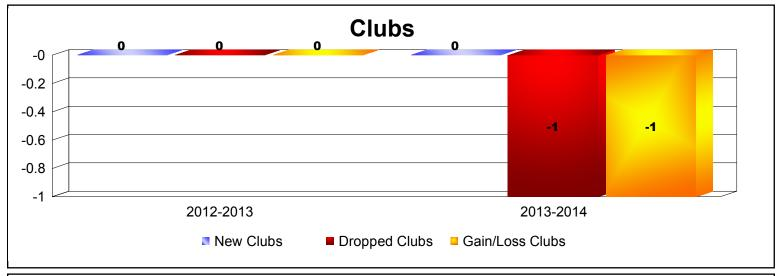


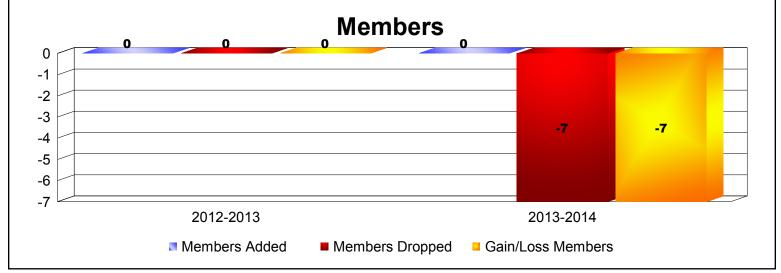




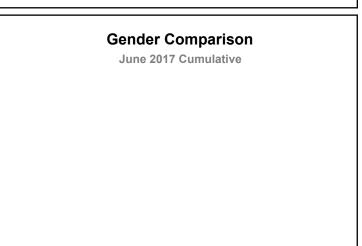
MBR0065 Page 3 of 4 7/21/2017 12:53:01PM

Year	New Clubs	Dropped Clubs	Gain/ Loss Clubs	New Members	Charter Members	Reinstate Members	Transfer Members	Total Member Added	Total Members Dropped	Gain/ Loss Members
2012-2013	0	0	0	0	0	0	0	0	0	0
2013-2014	0	-1	-1	0	0	0	0	0	-7	-7
Average	0	-1	-1	0	0	0	0	0	-4	-4









MBR0065 Page 4 of 4 7/21/2017 12:53:01PM